
MSU Senior Survey

1. 1. Graduation Date

Month

	Мау	August	December	Response Count
Please select the month and year that you plan to graduate:	71.4% (5)	0.0% (0)	28.6% (2)	7
Year				
	2012			
			answered question	7
			skipped question	0



		cy classification at MSU?	5. 5. What is your residen
	Response Percent		
%	71.4%		In-state
%	14.3%		Out-of-state
%	14.3%		International
on	inswered question		
on	skipped question		
			Dy

5. 5. What is your residency classification at MSU?	
answered question	7
skipped question	0

6. 6. Age		
	Response Percent	Response Count
24 or younger	100.0%	7
25-34	0.0%	C
35-44	0.0%	C
45 or older	0.0%	C
	answered question	7
	skipped question	0

7. 7. Has either of your parents received a bachelor's degree?

	esponse Percent	Response Count
Yes	28.6%	2
No	71.4%	5
answered o	question	7
skipped o	question	0

		_

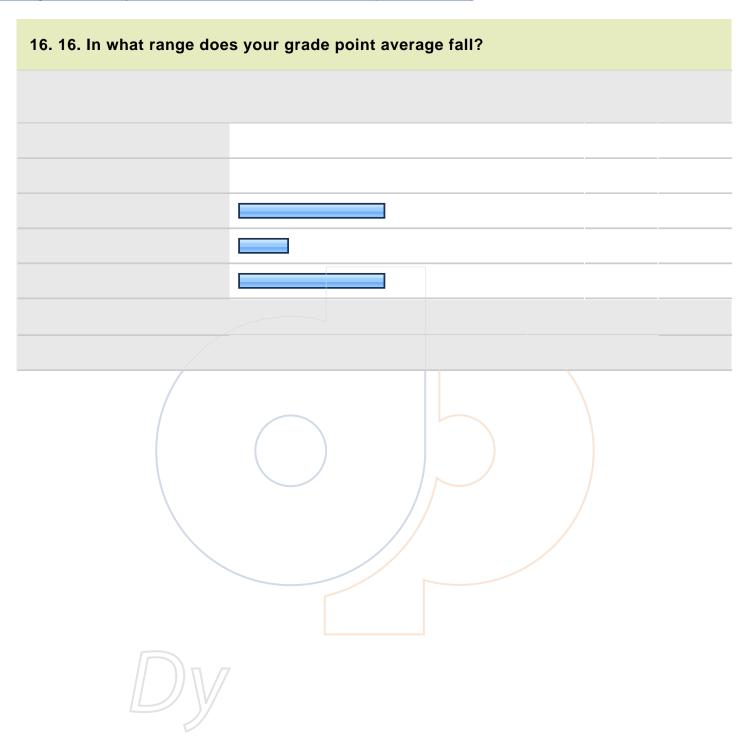
Dy




13. 13. In which Residential College are you a member?

		Response Percent	Response Count
Do not know		14.3%	1
Clark College		0.0%	0
Elizabeth College		0.0%	0
Franklin-Springer Colleges		14.3%	1
Hart College		42.9%	3
Hester College		14.3%	1
Regents College		0.0%	0
Richmond College		0.0%	0
White College		14.3%	1
	ansv	vered question	7
	ski	pped question	0









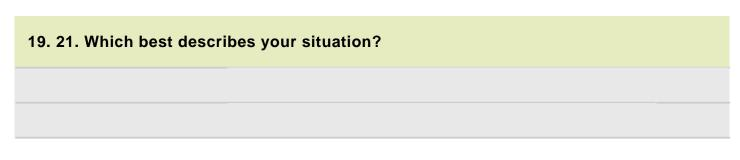
Civil Engineering Technology (bachelor's)		0.0%	0
Communication Disorders		0.0%	0
Community Health		0.0%	0
Computer Information Systems		0.0%	0
Computer Science		0.0%	0
Creative Writing (BFA)		0.0%	0
Criminal Justice		14.3%	1
Economics		0.0%	0
Electromechanical Engineering Technology		0.0%	0
Elementary School Education		0.0%	0
Engineering Graphics & Design		0.0%	0
Engineering Physics		0.0%	0
English		0.0%	0
English Education (TESOL)		0.0%	0
Exercise Science		0.0%	0
Finance		0.0%	0
French		0.0%	0
General Studies (associate's)		0.0%	0
Geosciences		0.0%	0
German		0.0%	0
	answere	ed question	7
	skippe	ed question	0

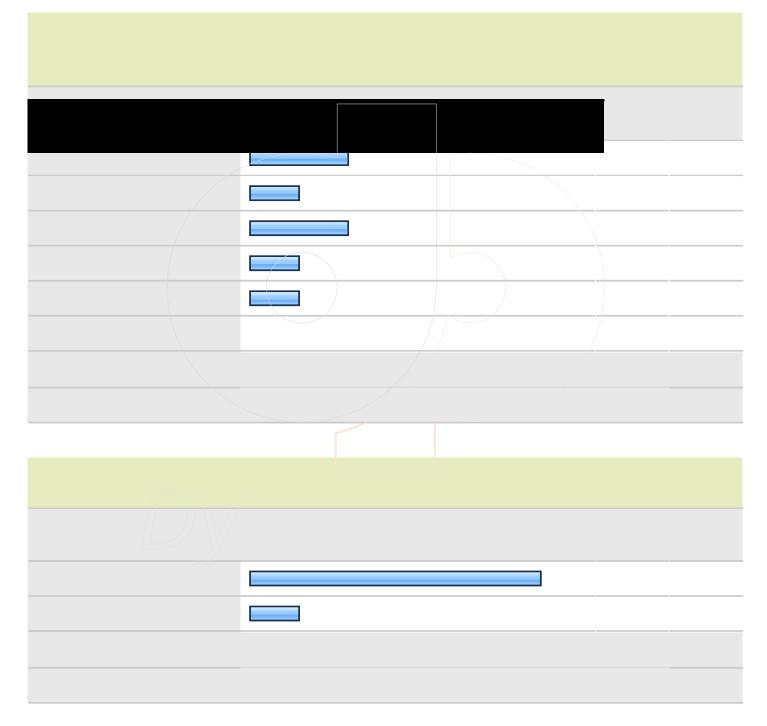
0	0.0%	Graphic Communications Media
0	0.0%	Health & Physical Education
0	0.0%	Health Information Administration
0	0.0%	History
0	0.0%	Industrial Technology (associate's)
0	0.0%	Integrated Studies (BIS)
0	0.0%	Interdisciplinary Early Childhood Education
0	0.0%	Interior Design
0	0.0%	International Business
0	0.0%	International Studies
0	0.0%	Japanese
0	0.0%	Journalism
0	0.0%	Learning & Behavior Disorders
0	0.0%	Liberal Arts
0	0.0%	Logistics & Supply Chain Management
0	0.0%	Management
0	0.0%	Manufacturing Technology
0	0.0%	Marketing
0	0.0%	Mathematics
7	answered question	
0	skipped question	

Middle School Education		0.0%	0
Music		0.0%	0
Music Business		0.0%	0
Nonprofit Leadership Studies		0.0%	0
Nursing		0.0%	0
Nursing/RN to BSN		0.0%	0
Nutrition, Dietetics, & Food Mgmt		0.0%	0
Occupational Safety and Health		0.0%	0
Organizational Communication		0.0%	0
Philosophy		0.0%	0
Physics		0.0%	0
Political Science		0.0%	0
Psychology		0.0%	0
Public Administration		0.0%	0
Public Relations		0.0%	0
je de je			
			-
		ed question	7
	skippe	ed question	0










22. 24. What time would you have preferred?

	Response Percent	Response Count
Late afternoon	0.0%	0
Evening	100.0%	1
Weekend	0.0%	0
During the day	0.0%	0
Online	0.0%	0
	answered question	1
	skipped question	6

23. 25. Which best describes the location where you completed the majority of your courses?

	Response Percent	Response Count
Murray	100.0%	7
Paducah	0.0%	0
Ft. Campbell	0.0%	0
Madisonville	0.0%	0
Hopkinsville	0.0%	0
Henderson	0.0%	0
Online	0.0%	0
Other (please specify)	0.0%	0
	answered question	7
	skipped question	0





26. 28. Why did it take you an extra semester or more?	
answered question	3
skipped question	4

27. 29. Did you have trouble getting any course(s) you needed while at Murray State?

	Response Percent	Respons Count
Yes	28.6%	
No	71.4%	
	answered question	
	skipped question	
8. 30. Why did you have	trouble getting the course?	Respon
	Percent	Count
The course was not offered the semester I needed it.	50.0%	Coun
		Coun
semester I needed it. The course was not offered at hours convenient to my work	50.0%	Coun
semester I needed it. The course was not offered at hours convenient to my work schedule. The course was not offered at hours suitable for my school	50.0%	Coun
semester I needed it. The course was not offered at hours convenient to my work schedule. The course was not offered at hours suitable for my school schedule.	50.0%	Coun

skipped question

5

29. 31. Which statement best describes your experience with off-campus coop/internship?

	Response Percent	Response Count
Cannot judge; I did not have one.	57.1%	4
My experience was very valuable.	14.3%	1
My experience was valuable.	28.6%	2
My experience was of little value.	0.0%	0
My experience was of no value.	0.0%	0
	answered question	7
	skipped question	0

30. 32. Which statement best describes your experience with on-campus facultydirected research, scholarly, or creative project?

	Response Percent	Response Count
Cannot judge; I did not have one.	14.3%	1
My experience was very valuable.	14.3%	1
My experience was valuable.	71.4%	5
My experience was of little value.	0.0%	0
My experience was of no value.	0.0%	0
	answered question	7
	skipped question	0





32. Questions 34-48 For e satisfied.	each of these items, indicate the extent to which you were

32. Questions 34-48 For each of these items, indicate the extent to which you were satisfied.

				l question	6
6.7% (1)	66.7% (4)	16.7% (1)	0.0% (0)	3.00	6
0.0% (0)	100.0% (6)	0.0% (0)	0.0% (0)	3.00	6
9.0% (0)	100.0% (6)	0.0% (0)	0.0% (0)	3.00	6
)	0.0% (0) 0.0% (0) 6.7% (1)	0.0% (0) 100.0% (6)	0.0% (0) 100.0% (6) 0.0% (0)	0.0% (0) 100.0% (6) 0.0% (0) 0.0% (0)	0.0% (0) 100.0% (6) 0.0% (0) 0.0% (0) 3.00

33. Questions 49-55 University Studies is designed to offer you a broad base of skills and knowledge and to prepare you for upper division study. Please indicate how effective University Studies at Murray State was in helping you achieve these goals.


	Very effective	Effective	Ineffective	Very ineffective	Rating Average	Rating Count
49. Writing skills	16.7% (1)	66.7% (4)	16.7% (1)	0.0% (0)	3.00	6
50. Speaking skills	16.7% (1)	66.7% (4)	0.0% (0)	16.7% (1)	2.83	6
51. Critical thinking skills	33.3% (2)	66.7% (4)	0.0% (0)	0.0% (0)	3.33	6
52. Technology skills/computer skills	16.7% (1)	83.3% (5)	0.0% (0)	0.0% (0)	3.17	6
53. General knowledge in the liberal arts and sciences	16.7% (1)	83.3% (5)	0.0% (0)	0.0% (0)	3.17	6
54. International perspectives	16.7% (1)	66.7% (4)	0.0% (0)	16.7% (1)	2.83	6
55. Stimulation of interest in areas outside your chosen field of study	16.7% (1)	66.7% (4)	0.0% (0)	16.7% (1)	2.83	6
				answere	ed question	6
				skippe	ed question	1

34. Questions 56-89For each of these services, activities or programs that you used, please indicate the extent to which you were satisfied that they met your needs. For those that you did not use, mark the "Did Not Use" option.

	Very satisfied	Satisfied	Dissatisfied	Very d dissatisfied	Did Not Use	Rating Average	Rating Count
56. African-American/Multicultural Student Services	0.0% (0)	16.7% (1)	0.0% (0)	0.0% (0)	83.3% (5)	3.00	6
57. Blackboard/Canvas	0.0% (0)	83.3% (5)	0.0% (0)	16.7% (1)	0.0% (0)	2.67	6
58. Career Services Office	0.0% (0)	66.7% (4))	33.3% (2) 0.0% (0)	0.0% (0) 0.0% (0)	0.0% (0) 3336 3% 9 (2))	16.7% 33.3% (2) 14 Tm J(()18(3.00	(4)18())]TJ /T 6
59. Cultural programming and activities	0.0% (0)	16.7% (1)	0.0% (0)	0.0% (0)	83.3% (5)	3.00	6
60. Degree audit (MAP report)	50.0% (3)	33.3% (2)	0.0% (0)	0.0% (0)	16.7% (1)	3.60	6
61. Financial Aid Office customer service	0.0% (0)				/		
					answere	d question	6
					skippe	d question	1

68. International student support services	0.0% (0)	16.7% (1)	0.0% (0)	0.0% (0)	83.3% (5)	3.00	6
69. Internet and wireless access for study and research needs	16.7% (1)	83.3% (5)	0.0% (0)	0.0% (0)	0.0% (0)	3.17	6
70. Intramural Sports and Recreation	16.7% (1)	33.3% (2)	0.0% (0)	0.0% (0)	50.0% (3)	3.33	6
71. LGBT programs	0.0% (0)	16.7% (1)	0.0% (0)	0.0% (0)	83.3% (5)	3.00	6
72. Lowry Center/Developmental courses and tutoring	0.0% (0)	16.7% (1)	0.0% (0)	0.0% (0)	83.3% (5)	3.00	6
							(





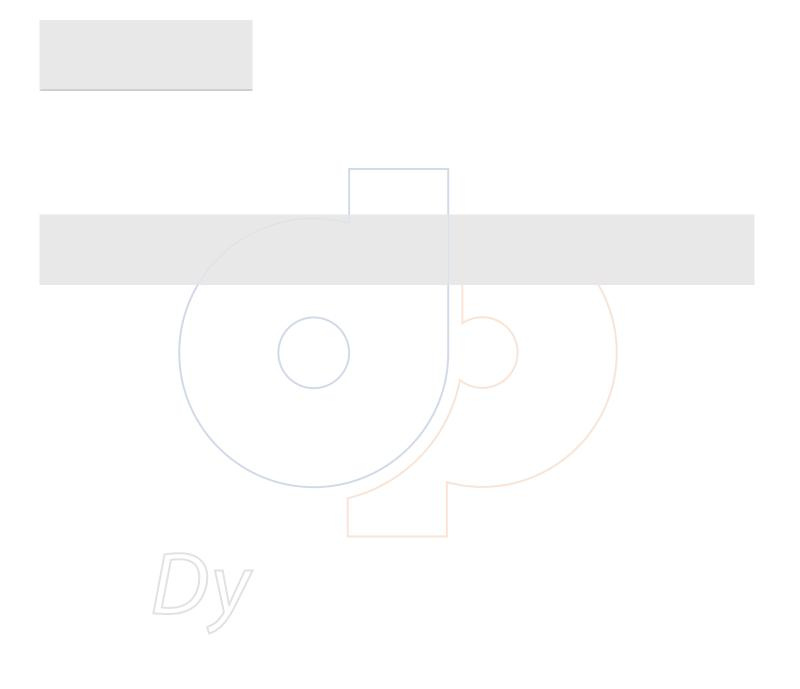
35. 90. To what extent did you participate in Residential College activities?

	Response Percent	Response Count
Did not participate	50.0%	3
Frequently	33.3%	2
Occasionally	0.0%	0
Seldom	16.7%	1
	answered question	6
	skipped question	1
Dy		

ating unlicensed DynamicPDF feature. Click here for details. [5:0:s16:d1:v7.0]


38. Questions 93-102 The University has formulated ten desired "Characteristics of the Murray State University Graduate." Please indicate how effective your MSU experience was in enhancing your abilities in each area.

	Very effective	Effective	Ineffective	Very ineffective	Rating Average	Rating Count
93. Engage in mature, independent and creative thought and express that thought effectively in oral and written communication;	33.3% (2)	50.0% (3)	16.7% (1)	0.0% (0)	3.17	6
94. Understand and apply the critical and scientific methodologies that academic disciplines employ to discover knowledge and ascertain its validity;	33.3% (2)	66.7% (4)	0.0% (0)	0.0% (0)	3.33	6
95. Apply sound standards of information gathering, analysis and evaluation to reach logical decisions;	33.3% (2)	66.7% (4)	0.0% (0)	0.0% (0)	3.33	6
96. Understand the roles and applications of science and technology in the solution of the problems of a changing world;	33.3% (2)	66.7% (4)	0.0% (0)	0.0% (0)	3.33	6
97. Demonstrate a critical understanding of the world's historical, literary, philosophical and artistic traditions;	16.7% (1)	66.7% (4)	16.7% (1)	0.0% (0)	3.00	6
98. Understand the dynamics of cultural diversity, of competing economic and political systems, and of complex moral and ethical issues;	16.7% (1)	83.3% (5)	0.0% (0)	0.0% (0)	3.17	6
99. Understand the nature of and engage in ethical behavior and responsible citizenship;	16.7% (1)	83.3% (5)	0.0% (0)	0.0% (0)	3.17	6
				answere	ed question	6
				skippe	ed question	1








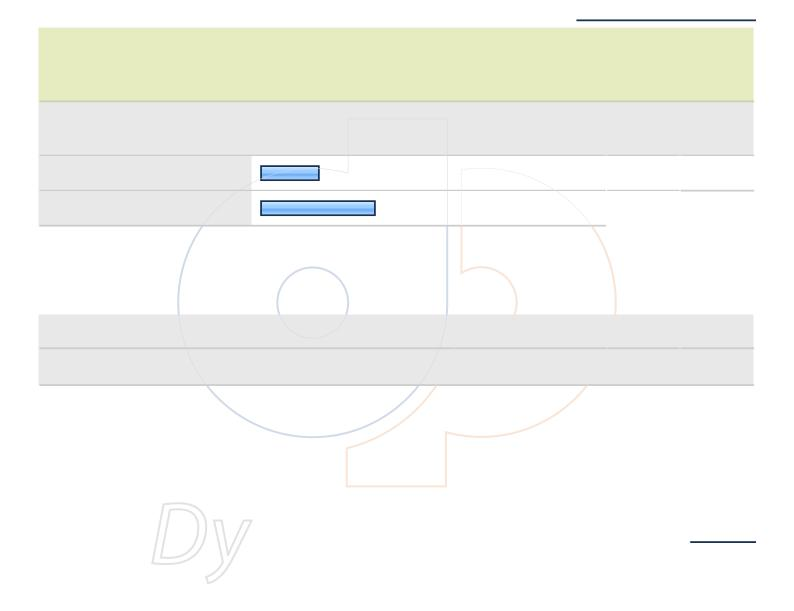



Dy





	,





			,

Career & Technical Education (associate's)		0.0%	0
Career & Technical Education (bachelor's)		0.0%	0
Criminal Justice		0.0%	0
Elementary School Education		0.0%	0
Health & Physical Education		0.0%	0
Interdisciplinary Early Childhood Education		0.0%	0
Learning & Behavior Disorders		0.0%	0
Middle School Education		0.0%	0
Recreation & Leisure Services		0.0%	0
Social Work		0.0%	0
Youth & Nonprofit Leadership		0.0%	0
Art		0.0%	0
Creative Writing (BFA)		0.0%	0
English		0.0%	0
English Education (TESOL)		0.0%	0
Philosophy		0.0%	0
International Affairs		0.0%	0
Political Science		0.0%	0
Public Administration		0.0%	0
	answere	ed question	0
	skippe	ed question	7

Sociology		0.0%	0
History		0.0%	0
Liberal Arts		0.0%	0
French		0.0%	0
German		0.0%	0
Japanese		0.0%	0
Spanish		0.0%	0
Music		0.0%	0
Music Business		0.0%	0
Psychology		0.0%	0
Theatre		0.0%	0
Biology		0.0%	0
Wildlife & Conservation Biology		0.0%	0
Chemistry		0.0%	0
Applied Physics		0.0%	0
Engineering Physics		0.0%	0
Physics		0.0%	0
Geosciences		0.0%	0
Civil Engineering Technology (associate's)		0.0%	0
Civil Engineering Technology (bachelor's)		0.0%	0
	ans	swered question	0
	S	kipped question	7

	skipped que	estion	7
	answered que	estion	0
Nutrition, Dietetics, & Food Mgmt		0.0%	0
Nursing/RN to BSN		0.0%	0
Nursing		0.0%	0
Exercise Science		0.0%	0
Communication Disorders		0.0%	0
Athletic Training		0.0%	0
Animal Technology/Vet Tech, Pre-Vet		0.0%	0
Animal Technology/Animal-Equine		0.0%	0
Agricultural Science (bachelor's)		0.0%	0
Agricultural Science & Technology (associate's)		0.0%	0
Telecommunications Systems Mgmt		0.0%	0
Mathematics		0.0%	0
Industrial Technology (associate's)		0.0%	0
Occupational Safety and Health		0.0%	0
Manufacturing Technology		0.0%	0
Interior Design		0.0%	0
Engineering Graphics & Design		0.0%	0
Electromechanical Engineering Technology		0.0%	0

